

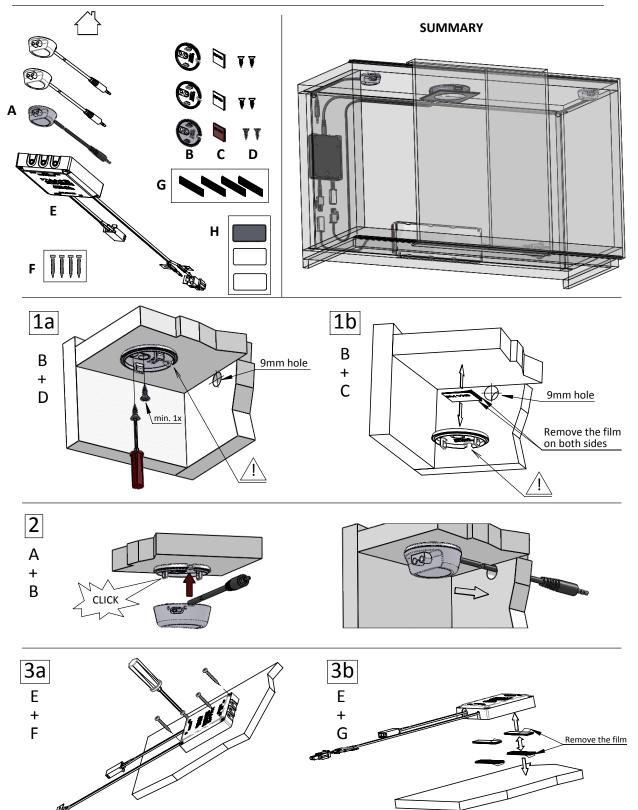
 ϵ

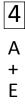
I-HMSHDS-0515

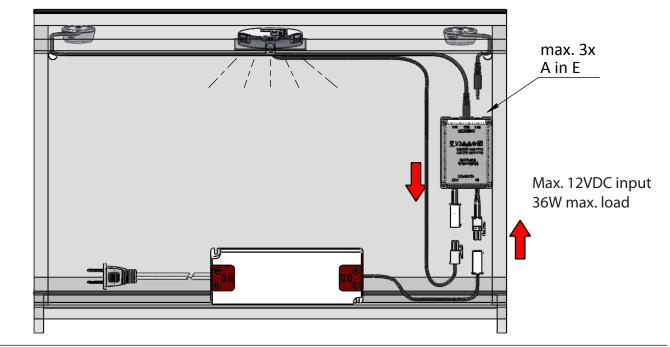
12400 Earl Jones Way, Louisville, KY 40299 (800) 227-1171 | www.trescolighting.com

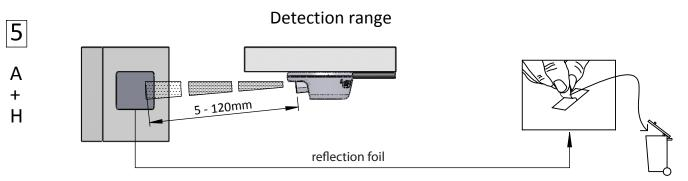
INSTALLATION INSTRUCTIONS

12 VDC MULTI-SWITCH HAND/DOOR SENSOR SERIES L-HMSHDS

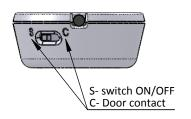








Function description



Before assembly, make sure that all IR sensors have the same switch setting "S" or "C" The lighting is switched on when operating voltage is applied to "Multi-Switch control unit"; the unit then installs automatically for 30 seconds and is subsequently ready for operation. Disconnect control unit from power supply, before switching to another setting "S" or "C". 1-3 IR sensors with the same operating mode can be installed.

C - door contact switch setting:

The lighting switches on if reflection is removed from one of the IR sensors (e.g. door open). The control unit shuts down unless reflection is restored within approx. 3 minutes. If reflection is identified (e.g. door closed), the units shuts down again after a delay of 2 seconds.

S - switch setting (hand switch):

If reflection is applied to one of the IR sensors connected (e.g. wiping by hand in a distance of 5-50mm), the units switches on immediately.

In the event of renewed reflections one of the IR sensors connected, the unit shuts soft OFF or soft ON.